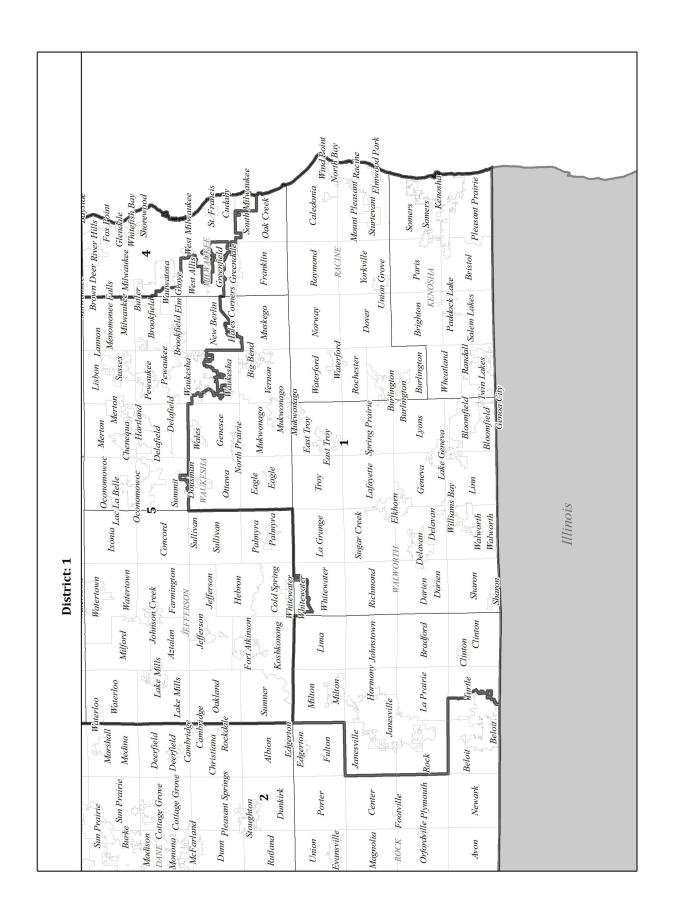
$\begin{array}{ccc} \textit{Appendix to: AB-625} & LRB-5072/1rd \\ & JK:cmh \end{array}$

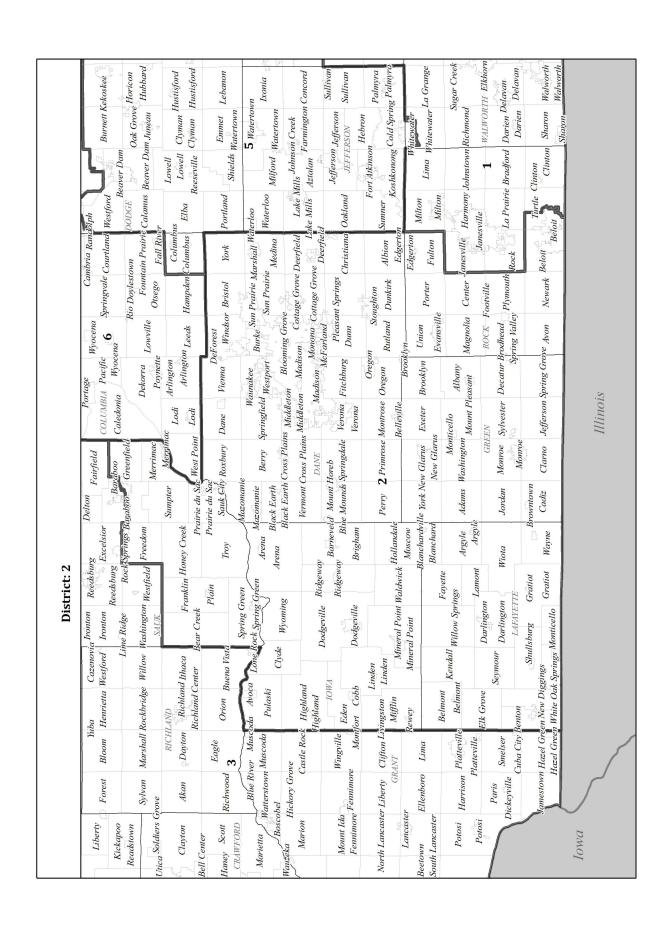
POPULATION STATISTICS

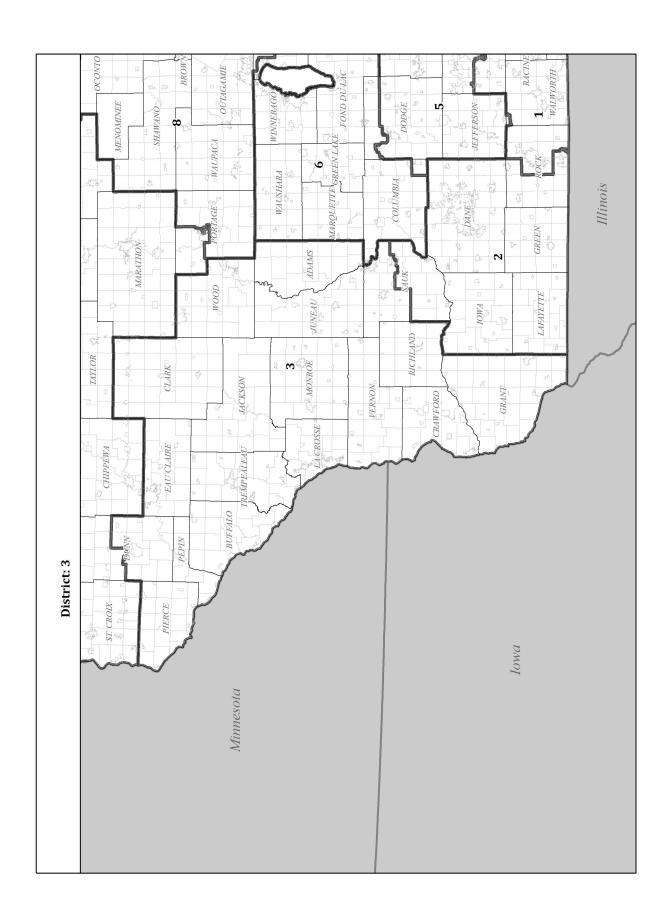
				Minority I	Population Propulation
District	Population	Deviation	Pct. Dev.	<u>Hispanic</u>	<u>Other</u>
Cong. Dist. 1	736,714	-1	0.00	80,469	167,687
Cong. Dist. 2	736,715	0	0.00	56,157	163,761
Cong. Dist. 3	736,715	0	0.00	27,011	79,487
Cong. Dist. 4	736,714	-1	0.00	129,426	430,785
Cong. Dist. 5	736,715	0	0.00	52,873	118,331
Cong. Dist. 6	736,715	0	0.00	39,085	102,454
Cong. Dist. 7	736,715	0	0.00	17,638	79,063
Cong. Dist. 8	736,715	0	0.00	44,631	118,132
TOTAL	5,893,718			447,290	1,259,700

CONGRESSIONAL	Persons	Percent	
	Mean Deviation:	0	0.00
	Largest Positive Deviation:	0	0.00
	Largest Negative Deviation:	-1	0.00
	Overall Range in Deviation:	± 1	± 0.00









JK:cmh

